# Annual Report Contracts and Grants 2013-2014



Office of Educational Research
College of Education
University of Florida

This document was last edited on September 22, 2014 (1:32 PM)

#### **Executive Summary**

The Office of Educational Research (OER) completed its annual report outlining data on externally funded projects and grant activities in the College of Education (COE). Faculty productivity has been sustained, and efforts toward securing external funding remain active. The following represents a summary of external funding activities for fiscal year (FY) 2013-2014.

COE faculty members in all schools and centers submitted 70 proposals, requesting \$32.2 million. Proposals were submitted to 41 different agencies including:

- One proposal to the National Institutes of Health (NIH)
- Two to the U.S. Department of Justice (US DOJ)
- Eight to the U.S. Department of Education (US DOE), including one to the Institute of Education Sciences (IES)
- Six for IES subcontracts
- Ten to the National Science Foundation (NSF)
- Seven to the Florida Department of Education (FL DOE)
- Two to the Spencer Foundation

Research funding per faculty member totaled over \$389,653. Of the 191 eligible COE faculty members, 56 (29.3%) submitted proposals for external funding as principal investigator (PI) or Co-PI.

COE PIs and Co-PIs received funding for 30 new proposals totaling over \$8 million. These new awards included two contracts from the NSF. Of the total dollar amount of newly funded awards, 7% was funded by federal agencies or organizations. The COE experienced a 29.9% decrease in the total dollar amount of newly funded awards. The total number of newly funded awards increased by 36.4% as compared to the previous fiscal year.

COE schools and centers have 71 currently funded projects totaling over \$74.4 million. Of the total dollar amount of currently funded projects, 72% were funded by federal agencies or organizations. The COE experienced a 4.2% decrease in the total dollar amount of currently funded projects and a 6.0% increase in the total number of currently funded projects as compared to the previous fiscal year.

The report is separated into two major sections. The first section consists of graphical representations of data from the current fiscal year and prior fiscal years where applicable. The second section lists all currently funded contracts and grants (including those that were newly funded). The report also features several components to assist the reader including an abbreviations key, definitions, and notes on report organization and data.

#### **Abbreviations Key**

#### **Schools and Units of the College:**

#### DA

Dean's Area Recruitment, Retention, and Multicultural Affairs (RRMA)

#### **PKY**

PK Yonge Developmental Research School

#### SHDOSE

School of Human Development and Organizational Studies in Education

#### **SSESPECS**

School of Special Education, School Psychology, and Early Childhood Studies

#### STL

School of Teaching and Learning

#### **Centers (UF-designated and grant-funded):**

#### CCE

Center for Community Education

#### **CDPP**

Center on Disability Policy and Practice

#### **CEECS**

Center for Excellence in Early Childhood Studies

#### CEEDAR

Collaboration for Effective Educator Development, Accountability, and Reform

#### IHE

Institute of Higher Education

#### LC

Lastinger Center for Learning

#### **NCIPP**

The National Center to Inform Policy and Practice in Special Education Professional Development

**Currently Inactive Centers (UF-designated and grant-funded):** 

#### **CSI**

Center for School Improvement

#### **Definitions of Terms**

Fiscal Year: July 1, 2013 - June 30, 2014

**Faculty Member:** A tenure or non-tenure track individual eligible to submit a proposal for external funding; see Division of Sponsored Programs (DSP) Guidelines at http://research.ufl.edu/research/handbook.html

**Faculty Participation:** An eligible individual who submitted a proposal for external funding. Eligible individuals include faculty members with the title of professor, associate professor, assistant professor, clinical associate professor, clinical associate professor, clinical assistant professor, senior lecturer, lecturer, scholar, associate scholar, assistant scholar, and instructor at PKY. Five non-faculty individuals with casebased approval were also included.

**Submission**: A grant or contract proposal that was submitted to the OER and subsequently routed to DSP. This excludes external funding secured through other sources (e.g., state appropriations).

Award: A submission that was newly funded during the report's fiscal year and was completed through the OER and DSP. This excludes external funding secured through other sources (e.g., state appropriations).

**Project:** A submission that was funded prior to the report's fiscal year, was completed through the OER and DSP, and is still currently funded either through the original contract or a no-cost extension. This excludes external funding secured through other sources (e.g., state appropriations).

**School/Unit:** Schools and units include groups of academic departments within the COE (i.e., SHDOSE, SSESPECS, and STL) and departmental units that stand alone (i.e., Dean's Area, PKY). This designation also applies to contracts or grants from faculty members with dual affiliations in a school/unit and a center.

Center: Any entity funded by a grant that generates indirect costs (IDC) for college and university use or any entity that titles itself a "center" regardless of IDC-generating status

**Dual affiliation:** Any faculty member who receives funding (through salary or a grant) from both a school/unit in the COE and a COE-designated center (see above for an explanation of schools/units and centers)

**Collaboration:** Any grant or contract proposed or submitted in conjunction with a faculty member who is affiliated with a UF division outside of the COE or a university or college outside of UF. The faculty member with an affiliation outside of the COE must be listed as either the PI or Co-PI to be considered a collaboration.

#### **Notes on Report Organization and Data**

#### Note:

All graphical and numerical representations of data for schools and units include data from faculty members who are dual affiliated with centers as applicable.

FY 2013-2014 is the third year for comprehensive collection of centers' grant activity. The report is transitioning to be inclusive of these data.

Figure 2 is based on Division for Sponsored Programs data. All others are based on Office of Educational Research data.

#### **Organization:**

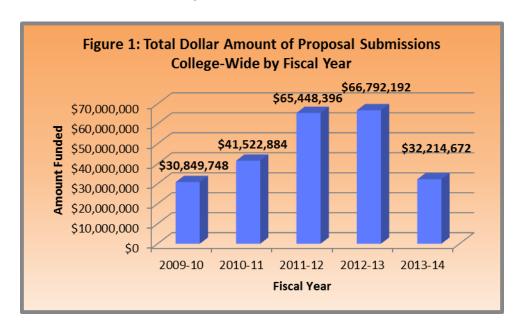
#### A. Graphical and numerical representations of data

- 1. Proposal Submissions, p. 7
- 2. Newly Funded Awards, p. 8
- 3. Currently Funded Projects, p. 9
- 4. Funding per Faculty Member and Faculty Participation, p. 10
- 5. Expenditures, p. 11
- 6. Collaborations, p. 12

#### B. Narrative list of currently funded contracts and grants

- 1. Federal Grants, p. 13-18
- 2. State Grants, p. 19-21
- 3. University of Florida Grants, p. 22
- 4. Subcontracts, p. 23-24
- 5. Florida School District Grants, p. 25
- 6. Private Foundation Grants, p. 26-28

#### **Proposal Submissions**

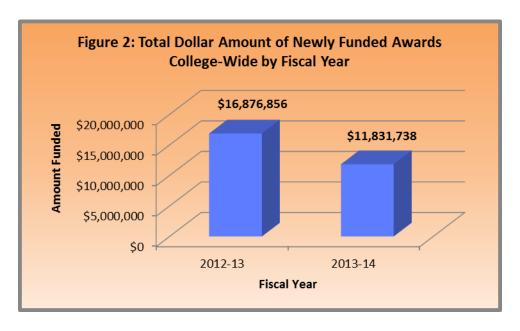


Note: Figure 1 totals for 2011-2012, 2012-2013, and 2013-2014 include all schools' and centers' data

Total number of submissions college-wide for 2013-2014: 70

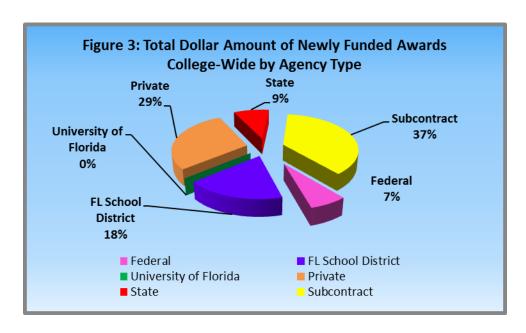
Percent decrease in total dollar amount of proposal submissions college-wide from 2012-2013 to 2013-2014: -51.8%

**Newly Funded Awards** 



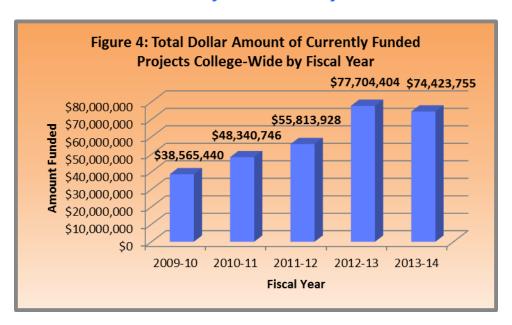
Note: Figure 2 totals based on Division for Sponsored Programs data

Percent decrease in total dollar amount of newly funded awards college-wide from 2012-2013 to 2013-2014: -29.9%



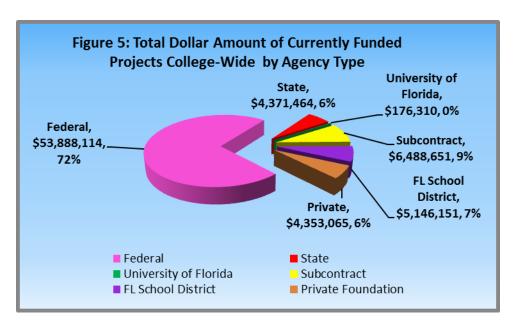
Total number of newly funded awards college-wide for 2013-2014: 30

#### **Currently Funded Projects**



Note: Figure 4 totals for 2010-2011, 2011-2012, 2012-2013, and 2013-2014 include all schools' and centers' data

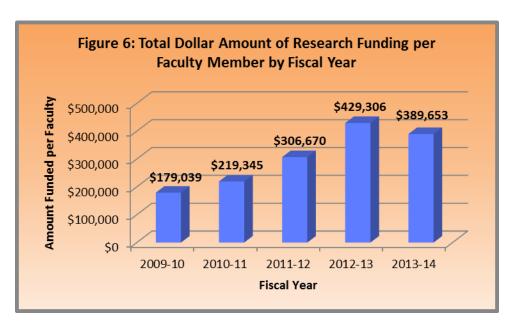
Percent decrease in total dollar amount of currently funded projects college-wide from 2012-2013 to 2013-2014: -4.2%



Total dollar amount of currently funded projects college-wide for 2013-2014: \$74,423,755

Total number of currently funded projects college-wide for 2013-2014: 71

#### **Funding per Faculty Member**



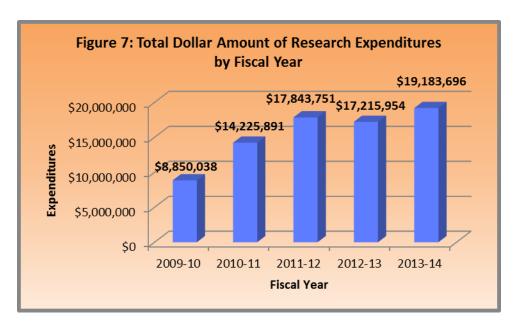
Note: Figure 6 totals for 2011-2012, 2012-2013, and 2013-2014 include all schools' and centers' data

Percent decrease in total dollar amount of research funding by faculty member from 2012-2013 to 2013-2014: -9.2%

#### **Faculty Participation**

In the 2013-2014 fiscal year, 56 (29.3%) of the 191 eligible COE faculty members submitted proposals for external funding as PI or Co-PI

#### **Expenditures**



Note: Figure 7 totals for 2011-2012, 2012-2013, and 2013-2014 include all schools' and centers' data

Percent increase in total dollar amount of research expenditures from 2012-2013 to 2013-2014: 11.4%

#### **Collaborations: Submissions**

## Total dollar amount of collaborative proposal submissions for 2013-2014: \$5,428,881

Percent increase in total dollar amount of collaborative proposal submissions from 2012-2013 to 2013-2014: 34.5%

Total number of collaborative proposal submissions for 2013-2014: 14

Percent increase in number of collaborative proposal submissions from 20122013 to 2013-2014: 27.3%

#### **Collaborations: Newly Funded Awards**

## Total dollar amount of collaborative newly funded awards for 2013-2014: \$330,132

Percent decrease in total dollar amount of collaborative newly funded awards from 2012-2013 to 2013-2014: -46.0%

Total number of collaborative newly funded awards for 2013-2014: 2
Percent decrease in number of collaborative newly funded awards from 20122013 to 2013-2014: -33.3%

#### **Collaborations: Currently Funded Projects**

## Total dollar amount of collaborative currently funded projects for 2013-2014: \$6,941,691

Percent decrease in total dollar amount of collaborative currently funded projects from 2012-2013 to 2013-2014: -23.6%

Total number of collaborative currently funded projects for 2013-2014: 11 Percent increase in number of collaborative currently funded projects from 2012-2013 to 2013-2014: 10.0%

## CURRENTLY FUNDED PROJECTS (All Active Projects During Fiscal Year 2013-2014)

#### \*\* Indicates Newly Funded Awards; NOA was issued during FY 2013-2014

#### **FEDERAL GRANTS**

#### Kent Crippen (Science Education) \*\*

ChANgE Chem: Transforming Chemistry with Cognitive Apprenticeship for Engineers
National Science Foundation
September 2013 – August 2015
\$194,617

#### Danling Fu (Language and Literacy Education) \*\*

Co-PI: Cynthia Chennault (College of Liberal Arts and Sciences; Languages, Literatures, and Cultures)

Florida StarTalk 2014 for Teachers of Chinese, K-16 National Security Agency April 2014 – February 2015 \$77,191

#### Bruce MacFadden (Florida Museum of Natural History) \*\*

Co-PI: Kent Crippen (Science Education)

FOSSIL: Fostering Opportunities for Synergistic STEM with Informal Learners National Science Foundation
October 2013 – September 2017
\$252,941

#### David Miller (Research and Evaluation Methodology) \*\*

Intergovernmental Personnel Act (IPA) for David Miller U.S. Department of Veterans Affairs February 2014 – January 2016 \$23,752

## Mary Brownell (Special Education, NCIPP) Co-PI: Paul Sindelar (Special Education, NCIPP)

National Center to Inform Policy and Practice in Special Education Professional Development

U.S. Department of Education – Office of Special Education and Rehabilitative Services (OSERS) / Office of Special Education Programs (OSEP)
January 2008 – August 2014
\$2,500,000

#### Mary Brownell (Special Education, CEEDAR)

Co-PI: Paul Sindelar (Special Education, CEEDAR)

Co-PI: Erica McCray (Special Education, CEEDAR)

Collaboration for Effective Educator Development, Accountability, and Reform (CEEDAR) Center

U.S. Department of Education, Institute of Education Sciences

October 2013 – December 2017

\$25,000,000

#### Mary Brownell (Special Education)

Co-PI: Paul Sindelar (Special Education)

Co-PI: Erica McCray (Special Education)

Research on Quality in Educating Special Education Teachers (Project ReQuEST): A Program to Prepare Leadership Personnel in Special Education U.S. Department of Education – Office of Special Education and Rehabilitative Services (OSERS) / Office of Special Education Programs (OSEP) August 2009 – August 2015

\$799,967

## Frank Catalanotto (College of Dentistry, Community Dentistry & Behavioral Science)

#### **Co-PI:** Linda Behar-Horenstein (Educational Leadership)

Enhancement of Pre-doctoral Dental Education at the University of Florida to Meet the Oral Health Needs of a Diverse Population

U.S. Department of Health and Human Services, Health Resources and Services Administration

September 2010 - June 2015

\$321,213

## Frank Catalanotto (College of Dentistry, Community Dentistry & Behavioral Science)

#### Co-PI: Linda Behar-Horenstein (Educational Leadership)

Faculty Development Supporting Academic Dental Institution Curriculum for the 21st Century

U.S. Department of Health and Human Services, Health Resources and Services Administration

July 2012 – June 2017

\$428,867

#### Maureen Conroy (Special Education, Early Childhood Studies, CEECS)

Efficacy of BEST in CLASS Intervention for Young Children at High Risk for Emotional and Behavioral Disorders

U.S. Department of Education, Institute of Education Sciences August 2011 – August 2015

\$4,134,515

Thomas Dana (Dean's Area, Science Education)

**Co-PI: Dimple Malik Flesner (UFTeach)** 

Co-PI: Thomasenia Lott Adams (Dean's Area, Mathematics Education)

Co-PI: Anne Donnelly (UF Center for Undergraduate Research)
Co-PI: Bruce McFadden (Florida Museum of Natural History)

STEM EduGators: UF Noyce Scholars Program

National Science Foundation September 2012 – August 2017

\$1,199,165

**Ann Daunic (Special Education)** 

Co-PI: Nancy Corbett (Special Education)
Co-PI: Stephen Smith (Special Education)

Development of a Social-Emotional Learning Curriculum for Children At-Risk for Emotional or Behavioral Disorders

U.S. Department of Education, Institute of Education Sciences

May 2010 – August 2014

\$1,494,288

**Ester de Jong (Language and Literacy Education)** 

Co-PI: Maria Coady (Language and Literacy Education)

**Co-PI: Candace Harper (Language and Literacy Education)** 

Project DELTA: Developing English Language and Literacy through Teacher Achievement

U.S. Department of Education, Office of English Language Acquisition July 2007 – June 2014

\$1,107,771

Elliot Douglas (College of Engineering, Materials Science and Engineering)
Co-PI: Mirka Koro-Ljungberg (Research and Evaluation Methodology)

Implementing Guided Inquiry in Diverse Institutions
National Science Foundation

January 2012 – December 2014

\$92.919

Elliot Douglas (College of Engineering, Materials Science and Engineering)

Co-PI: David Therriault (Educational Psychology)

Co-PI: Mirka Koro-Ljungberg (Research and Evaluation Methodology)

Empirical Study on Emerging Research: The Role of Epistemological Beliefs and Cognitive Processing on Engineering Students' Ability to Solve Ambiguous Problems

National Science Foundation

August 2009 – May 2014

\$418.024

#### Danling Fu (Language and Literacy Education)

Co-PI: Cynthia Chennault (College of Liberal Arts and Sciences,

Languages, Literatures, and Cultures)

StarTalk 2013 at the University of Florida for Teachers of Chinese, Grades K-16 National Security Agency

April 2013 - February 2014

\$89,086

#### **Cynthia Griffin (Special Education)**

Co-PI: Joseph Gagnon (Special Education)

**Co-PI: Stephen Pape (Mathematics Education)** 

Project COMPUTE: Creating Opportunities for Mathematics Progress Utilizing Teacher Education

U.S. Department of Education – Office of Special Education and Rehabilitative Services (OSERS) / Office of Special Education Programs (OSEP)

August 2008 - August 2014

\$788,291

#### **Cynthia Griffin (Special Education)**

Co-PI: Stephen Pape (Mathematics Education)

Co-PI: Nancy Dana (Curriculum and Instruction)

Prime Online: Teacher Pedagogical Content Knowledge and Research-Based

Practice in Inclusive Elementary Mathematics Classrooms

U.S. Department of Education, Institute of Education Sciences

August 2010 - August 2014

\$1,457,085

#### Lynda Hayes (PK Yonge)

Co-PI: Rose Pringle (Science Education)

Co-PI: Mary Jo Koroly (Center for Precollegiate Education and Training)

Co-PI: Douglas Levey (College of Liberal Arts and Sciences, Biology)

U-FUTuRES – University of Florida Unites Teachers to Reform Education in Science

National Science Foundation

October 2011 – September 2016

\$5,000,000

#### Timothy Jacobbe (Mathematics Education)

LOCUS: Levels of Conceptual Understanding in Statistics

National Science Foundation

September 2011 – August 2015

\$2,078,088

#### Holly Lane (Special Education)

#### Co-PI: Hazel Jones (Special Education)

Project RELATE: Research in Early Literacy and Teacher Education U.S. Department of Education – Office of Special Education and Rehabilitative Services (OSERS)

October 2010 - December 2014

\$1,200,000

#### James McLeskey (Special Education, CDPP)

Co-PI: Penny Cox (Special Education)

Restructuring and Improving Teacher Education (Project RITE)
U.S. Department of Education – Office of Special Education Programs (OSEP)
October 2011 – September 2016
\$1,500,000

#### **Diane Ryndak (Special Education)**

Project PRAIS: Preparing Researchers in Assistive Technology Application in General Education Contexts for Students with Significant Disabilities
U.S. Department of Education – Office of Special Education and Rehabilitative Services (OSERS) / Office of Special Education Programs (OSEP)
January 2010 – December 2014
\$800,000

#### **Stephen Smith (Special Education)**

#### Co-PI: Ann Daunic (Special Education)

Development of I-Control: An Executive Function Based Intervention to Foster Self-Regulation and Improve Social/Emotional Outcomes for Middle School Students with Emotional and Behavioral Disorders
U.S. Department of Education, Institute of Education Sciences
August 2011 – August 2014
\$1,487,494

# Patricia Snyder (Special Education, Early Childhood Studies, CEECS) Co-PI: Maureen Conroy (Special Education, Early Childhood Studies, CEECS)

Postdoctoral Research Training Fellowships in Early Intervention and Early Learning in Special Education at the University of Florida U.S. Department of Education, Institute of Education Sciences February 2012 – May 2015 \$642,840

## Nancy Waldron (School Psychology) Co-Pl: Diana Joyce (School Psychology)

Project TIER: Transforming Inquiry and Educational Practice through Response to Intervention

U.S. Department of Education – Office of Special Education and Rehabilitative Services (OSERS) / Office of Special Education Programs (OSEP) September 2009 – December 2014 \$800,000

#### STATE GRANTS

#### Michael Bowie (Dean's Area) \*\*

**Co-PI: Theresa Vernetson (Dean's Area)** 

College Reach Out Program (CROP)
Florida Department of Education
August 2013 – July 2014
\$82,375

#### Alice Kay Emery (Special Education) \*\*

Working with the Experts Project (Part B) 2013–2014
Florida Department of Education
August 2013 – July 2014
\$175,000

#### Lynda Hayes (PK Yonge) \*\*

IDEA Part B, Entitlement 2013–2014 Florida Department of Education July 2013 – June 2014 \$206,377

#### Lynda Hayes (PK Yonge) \*\*

Technology Transformation for Rural School Districts
Florida Department of Education
October 2013 – June 2014
\$43,315

#### Lynda Hayes (PK Yonge) \*\*

Title I Part A: Improving the Academic Achievement of the Disadvantaged 2013–2014
Florida Department of Education
July 2013 – June 2014
\$139,668

#### Lynda Hayes (PK Yonge) \*\*

Title II Part A: Teacher and Principal Training Florida Department of Education July 2013 – June 2014 \$27,912

#### Marisa Stukey (PK Yonge) \*\*

Co-PI: Christy Garison (PK Yonge)
Race to the Top—District Evaluation Systems Monitoring
Florida Department of Education
May 2013 – June 2014
\$30,000

#### Marisa Stukey (PK Yonge) \*\*

Co-PI: Ashley Pennypacker-Hill (PK Yonge)

Transforming Mathematics
Florida Department of Education
April 2014 – September 2014
\$2,043

#### Michael Bowie (Dean's Area)

Co-PI: Theresa Vernetson (Dean's Area)

College Reach Out Program (CROP)
Florida Department of Education
September 2012 – August 2013
\$68,763

#### Alice Kaye Emery (Special Education)

Working with the Experts Project (Part B) 2012–2013 Florida Department of Education August 2012 – July 2013 \$175,000

#### Lynda Hayes (PK Yonge)

Local Instructional Improvement System – Race to the Top Entitlement Grant Florida Department of Education
July 2011 – June 2014
\$76,985

#### Lynda Hayes (PK Yonge)

Race to the Top – LEA Formula Subgrants Florida Department of Education September 2010 – June 2014 \$67,425

#### T. Griffith Jones (Science Education)

Co-PI: Dimple Malik Flesner (UFTeach)

Co-PI: Thomas Dana (Dean's Area, Science Education)

Co-PI: Thomasenia Lott Adams (Dean's Area, Mathematics Education)

Florida STEM: Teacher Instruction and Professional Support Center

Florida Department of Education

July 2012 – June 2015

\$2,383,506

#### **David Miller (Research and Evaluation Methodology)**

Co-PI: Thomas Dana (Dean's Area, Science Education)

External Evaluation of Florida's Charter Schools Florida Department of Education

October 2011 – July 2014

\$524,982

#### **Donald Pemberton (Lastinger Center for Learning)**

Early Care and Education Needs Assessment (RFP 2013-33 Rebid)
Florida Office of Early Learning
April 2013 – August 2013
\$368,113

#### **UNIVERSITY OF FLORIDA GRANTS**

Maureen Conroy (Special Education, Early Childhood Studies, CEECS) Co-PI: Krestin Radonovich (Pediatric Neurology)

Investigating Prosocial Function-Based Interventions in Children with Autism Spectrum Disorder
University of Florida Division of Sponsored Programs
May 2012 – April 2014
\$93,310

**Linda Lombardino (Special Education)** 

Co-PI: Tracy Linderholm (Educational Psychology)

Co-PI: David Therriault (Educational Psychology)

**Co-PI: M. Jeffrey Farrar (College of Liberal Arts and Sciences, Psychology)** *Development of Kindergarten Cognitive and Reading Assessment Tool for IPAD*(K-CRATI)

University of Florida Division of Sponsored Programs June 2011 – June 2014

\$83,000

#### SUBCONTRACTS

#### Philip Poekert (Lastinger Center for Learning) \*\*

Validation of SunBay Middle School Mathematics SRI International (Subcontract) January 2014 – December 2017 \$2,241,002

#### Patricia Snyder (Special Education, Early Childhood Studies, CEECS) \*\*

Embedded Practices and Intervention with Caregivers (EPIC) Florida State University (Subcontract)

June 2013 - May 2016

\$284,662

#### Patricia Snyder (Special Education, Early Childhood Studies, CEECS) \*\*

Evaluation of Preschool Special Education Practices
Mathematica Policy Research (Subcontract)
November 2013 – September 2017
\$288,752

# Patricia Snyder (Special Education, Early Childhood Studies, CEECS) \*\* Co-PI: Maureen Conroy (Special Education, Early Childhood Studies, CEECS)

Head Start National Center for Quality Teaching and Learning University of Washington (DHHS Subcontract)
September 2013 – September 2014
\$192,007

#### Joseph Gagnon (Special Education)

Co-PI: Holly Lane (Special Education)

Project LIBERATE: Literacy Instruction Based on Evidence through Research for Adjudicated Teens to Excel

Georgia State University (Subcontract)

Funded through the U.S. Department of Education, Institute of Education Sciences

July 2009 - June 2014

\$1,964,535

## Patricia Snyder (Special Education, Early Childhood Studies, CEECS) Co-PI: James Algina (Research and Evaluation Methodology)

Examining the Potential Efficacy of a Classroom-Wide Model for Promoting Social Emotional Development and Addressing Challenging Behavior in Preschool Children

Vanderbilt University (Subcontract)

Funded through the U.S. Department of Education, Institute of Education Sciences

March 2012 – February 2015

#### \$1,261,595

Patricia Snyder (Special Education, Early Childhood Studies, CEECS) Co-PI: Maureen Conroy (Special Education, Early Childhood Studies, CEECS)

Head Start National Center for Quality Teaching and Learning University of Washington (Subcontract)

Funded through the U.S. Department of Health and Human Services, Head Start Bureau

September 2012 – September 2013 **\$256,098** 

#### FLORIDA SCHOOL DISTRICT GRANTS

#### Donald Pemberton (Lastinger Center for Learning) \*\*

Alachua County Professional Development Alachua County School Board July 2014 – June 2017 \$65,000

#### Philip Poekert (Lastinger Center for Learning) \*\*

Duval County Professional Development Duval County School Board October 2013 – June 2014 \$86.000

#### Philip Poekert (Lastinger Center for Learning) \*\*

M-DCPS/Kellogg i3 Match
The School Board of Miami-Dade County
October 2012 – June 2015
\$574,027

#### Philip Poekert (Lastinger Center for Learning) \*\*

Miami-Dade VPK Academy
The School Board of Miami-Dade County
March 2014 – June 2016
\$750.000

#### Philip Poekert (Lastinger Center for Learning)

Certified Coaching Program
Seminole County Public Schools
September 2013 – June 2016
\$360,000

#### Philip Poekert (Lastinger Center for Learning)

Florida Master Teacher Initiative: Enhancing Early Childhood Education The School Board of Miami-Dade County October 2010 – June 2015 \$3,311,124

#### PRIVATE FOUNDATION GRANTS

#### Suzanne Colvin (Elementary Education/ProTeach) \*\*

Transforming Higher Education Teaching and Learning for the 21st Century Greater Cincinnati Foundation (Procter & Gamble Fund)
January 2014 – December 2014
\$9,350

#### Michelina MacDonald (PK Yonge) \*\*

Co-PI: Christy Garison (PK Yonge)

Exploring Genetics Through Questions of Race National Education Association Foundation February 2014 – February 2015 \$4,500

#### **Donald Pemberton (Lastinger Center for Learning) \*\***

ELC Duval TA Coaching Program
Early Learning Coalition of Duval County
May 2014 – June 2015
\$62,920

#### Philip Poekert (Lastinger Center for Learning) \*\*

ELC Broward Community of Practice Facilitation Training Early Learning Coalition of Broward County, Inc. April 2014 – December 2014 **\$46,000** 

#### Philip Poekert (Lastinger Center for Learning) \*\*

Gates Foundation Algebra Nation Bill and Melinda Gates Foundation July 2013 – June 2015 \$250,000

#### Philip Poekert (Lastinger Center for Learning) \*\*

Professional Services Agreement PSA 13-126
Early Learning Coalition of Miami-Dade/Monroe, Inc.
January 2014 – June 2014
\$31,000

#### Philip Poekert (Lastinger Center for Learning) \*\*

Palm Beach County STEM Initiative
Community Foundation for Palm Beach and Martin Counties
June 2013 – May 2015
\$661,203

#### Philip Poekert (Lastinger Center for Learning) \*\*

Palm Beach County STEM Initiative

Mary and Robert Pew Public Education Fund May 2013 – May 2015 \$337,959

#### Philip Poekert (Lastinger Center for Learning) \*\*

Palm Beach County STEM Initiative
Quantum Foundation
May 2013 – June 2016
\$905.894

#### Marisa Stukey (PK Yonge) \*\*

The Collaborative Classroom
Developmental Studies Center
March 2014 – July 2014
\$12,000

#### Linda Behar-Horenstein (Educational Leadership)

Assessing Researchers' Awareness of Epistemologies and Methods: A Review of JDE Publications from 2001-2010
American Dental Education Association
December 2011 – December 2013
\$2,000

#### **Linda Behar-Horenstein (Educational Leadership)**

Co-PI: Lian Niu (Doctoral Candidate in Higher Education Administration)

Choosing a STEM Major in College: Family Socioeconomic Status, Individual and Institutional Factors

Association for Institutional Research June 2012 – September 2013 \$20,000

#### **Donald Pemberton (Lastinger Center for Learning)**

Naples Children & Education Foundation Community Plan for Collier County 2012-2013

Naples Children & Education Foundation November 2012 – December 2013 \$110,000

#### **Donald Pemberton (Lastinger Center for Learning)**

Training Services Agreement
Madison for Education Consultancy, LLC
February 2013 – August 2016
\$1,815,099

#### Manuel Vasquez (Center for Latin American Studies) Co-PI: Maria Coady (Language and Literacy Education)

PIRSC: Program for Immigration, Religion, and Social Science Change

Ford Foundation

March 2012 - December 2014

\$85,140